# **公TDK**

# Chip Beads(SMD) For Power Line

## **Conformity to RoHS Directive**

# MPZ Series MPZ2012 Type

#### **FEATURES**

- The MPZ series are multilayer chip impeders for power supply line applications.
- High miniaturized, these parts nonetheless exhibit low DC resistance and high current handling capability.
- The products contain no lead and also support lead-free soldering.
- It is a product conforming to RoHS directive.

#### **APPLICATIONS**

Noise elimination of DC power supply lines for USB interface circuitry, personal computers, electronic games, hard disk drives, and other general electronic equipment.

Also effective as a noise countermeasure in signal lines.

#### PRODUCT IDENTIFICATION

MPZ	2012	S	331	Α	Т
(1)	(2)	(3)	(4)	(5)	(6)

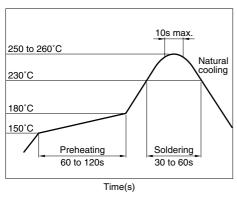
- (1)Series name
- (2) Dimensions L×W
- (3)Material code
- (4)Nominal impedance

331: 330Ω at 100MHz

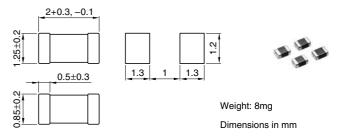
- (5)Characteristic type
- (6)Packaging style

T: Taping

# RECOMMENDED SOLDERING CONDITION REFLOW SOLDERING



# SHAPES AND DIMENSIONS/RECOMMENDED PC BOARD PATTERN



#### **TEMPERATURE RANGES**

Operating/storage -55 to +125°C
---------------------------------

#### PACKAGING STYLE AND QUANTITIES

Packaging style	Quantity
Taping	4000 pieces/reel

### HANDLING AND PRECAUTIONS

- Before soldering, be sure to preheat components. The preheating temperature should be set so that the temperature difference between the solder temperature and product temperature does not exceed 150°C.
- After mounting components onto the printed circuit board, do not apply stress through board bending or mishandling.
- The inductance value may change due to magnetic saturation if the current exceeds the rated maximum.
- Do not expose the inductors to stray magnetic fields.
- · Avoid static electricity discharge during handling.
- When hand soldering, apply the soldering iron to the printed circuit board only. Temperature of the iron tip should not exceed 350°C. Soldering time should not exceed 3 seconds.

- Conformity to RoHS Directive: This means that, in conformity with EU Directive 2002/95/EC, lead, cadmium, mercury, hexavalent chromium, and specific bromine-based flame retardants, PBB and PBDE, have not been used, except for exempted applications.
- Please contact our Sales office when your application are considered the following:

  The device's failure or malfunction may directly endanger human life (e.g. application for automobile/aircraft/medical/nuclear power devices, etc.)

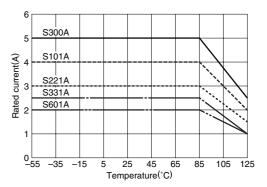
# **&TDK**

#### **ELECTRICAL CHARACTERISTICS**

Part No.	Impedance	DC resistance	Rated current*2
Fart No.	$(\Omega)[100MHz]^{*1}$	$(\Omega)$ max.	(A)max.
MPZ2012S300A	30±10Ω	0.01	5
MPZ2012S101A	100±25%	0.02	4
MPZ2012S221A	220±25%	0.04	3
MPZ2012S331A	330±25%	0.05	2.5
MPZ2012S601A	600±25%	0.1	2

<sup>\*1</sup> Test equipment: E4991A or equivalent Test tool: 16192A or equivalent

# RATED CURRENT vs. TEMEPERATURE CHARACTERISTICS (DERATING)

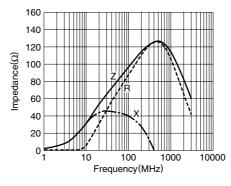


# TYPICAL ELECTRICAL CHARACTERISTICS Z, X, R vs. FREQUENCY CHARACTERISTICS

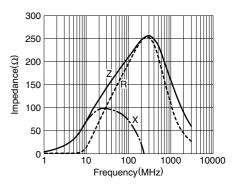
# MPZ2012S300A MPZ

# 

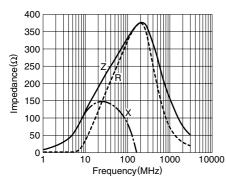
### MPZ2012S101A



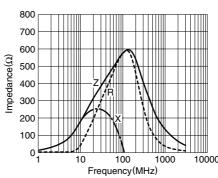
MPZ2012S221A



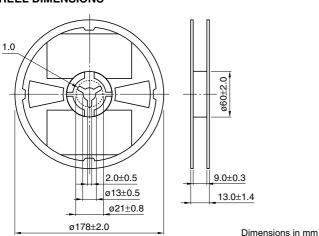
### MPZ2012S331A



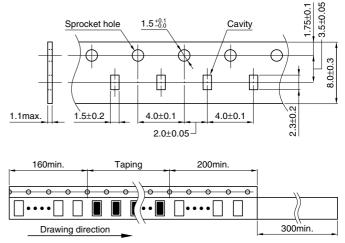
### MPZ2012S601A



# PACKAGING STYLES REEL DIMENSIONS



### TAPE DIMENSIONS



Dimensions in mm

<sup>\*2</sup> Please refer to the graph of RATED CURRENT vs. TEMPERATURE CHARACTERISTICS(DERATING) about the rating current at 85°C or more in temperature of the product.

<sup>•</sup> All specifications are subject to change without notice.